Recurring Revenue

The amount of subscription revenue owed by a customer over a fixed time period, usually measured monthly (MRR), quarterly (QRR), or annually (ARR).

recurring revenue =
$$RR = \frac{R}{\Lambda t}$$

 $ARR = 4 \times QRR = 12 \times MRR$

R = subscription revenue owed during time Δt

 Δt = amount of elapsed time

Example

A two year subscription contract with a total contract value (TCV) of \$24K

ARR = \$12K per year =
$$\frac{$24K}{2 \text{ years}}$$

MRR = \$1,000 per month =
$$\frac{$24K}{24 \text{ months}}$$



Churn Rate (aka attrition)

Percentage rate of customer cancellations over time, usually on an annual basis. Also, the probability that a single customer will cancel during a specific time period.

churn rate = a =
$$\frac{\Delta C_{cancel}}{C \times \Delta t}$$

 Δt = amount of elapsed time

 ΔC_{cancel} = customers cancelling in time Δt

Example

Of 100 customers, 10 cancel in 6 months (0.5 yrs)

monthly churn rate =
$$1.67\%$$
 per month = $\frac{10}{100 \times 6}$

annual churn rate = 20% per year =
$$\frac{10}{100 \times 0.5}$$



Average Recurring Revenue (aka avg. sale price)

The recurring revenue owed on AVERAGE per customer. Equal to the average sale price for the initial subscription, and then increases over time from upgrades and upsells.

average recurring revenue per customer = $ARR = \frac{TRR}{2}$

TRR = total recurring revenue; C = # of customers

(Beware: ARR is used for both average recurring revenue and annual recurring revenue; they are different concepts)

Example

Total Current Customers	2,000
Total Current RR	\$20,000,000
ARR for Current Customers	\$10,000
Average Upgrade Amount	\$2,500

# New Customers	400
Total New ARR	\$3,000,000
ARR for New Customers	\$7,500



10.000

5,000

n

- Churn Rate = 20%

10

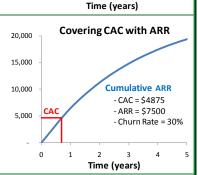
Customer Acquisition Cost (per customer)

The one-time cost of all marketing and sales activities plus all physical infrastructure and systems required to motivate a customer to purchase, including fully loaded labor costs, usually quoted as an average unit cost per new customer.

$$CAC = \frac{\text{marketing \& sales expenses}}{\Delta C_{\text{new}}}$$

 ΔC_{new} = new customers acquired from activities associated with marketing & sales expenses

Example			
# New Customers	400		
Total New ARR	\$3,000,000		
ARR per New Customer	\$7,500		
CAC per New Customer	\$4,875		
Marketing Staff	\$600,000		
Promotions/Website	\$300,000		
Sales Staff	\$1,000,000		
Sales Systems/T&E	\$50,000		
Total CAC	\$1,950,000		



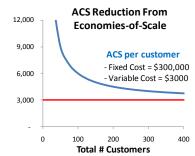
Average Cost of Service (per customer)

The recurring cost of all engineering, support, account management, customer service, and billing activities plus all physical infrastructure and systems required to maintain a current customer, including fully loaded labor costs, usually quoted as an average unit cost per current customer.

C = all current customers maintained by the associated recurring service expenses

Example

# Current Customers	1,000
Total Current ARR	\$10,000,000
ARR per Current Customer	\$10,000
CAC per New Customer	\$4,875
ACS per Current Customer	\$3,200
Engineering & Support	\$1,800,000
Account Management & Billing	\$600,000
Hardware/Software	\$800,000
Total Recurring Cost of Service	\$3,200,000



Customer Lifetime Value

The economic value of a customer over its lifetime. Can be built up for increasing accuracy by components as follows: 1. recurring revenue, 2. churn (a), 3. acquisition cost, 4. cost of service, 5. capital interest rate (i), and 6.viral growth (g).

$$CLTV_{simple}$$
 = expected lifetime revenue = $\frac{ARR}{a}$

("customer lifetime" is quoted as L=1/a so $CLTV = ARR \times L$)

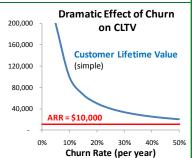
$$CLTV_{complete} = NPV \text{ profit} = \frac{ARR - ACS - (i + a) CAC}{i + a - g}$$

Example

ARR	\$10,000	churn	10%
ACS	\$ 3,200	growth	20%
CAC	\$4,875	interest	20%

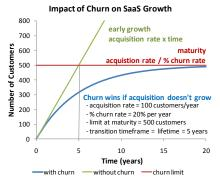
CLTV (simple)	\$100,000
CLTV (complete)	\$53,375

("customer lifetime" L=1/10% per year = 10 years)



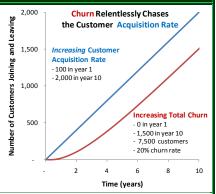
Churn Kills SaaS Growth

Early on, total churn is small and the customer base grows unimpeded at the acquisition rate. As total customers increase, total churn increases. When the total churn (churn rate times customers) equals the acquisition rate, then the customers joining exactly equal customers leaving. Growth slows, and then stops.



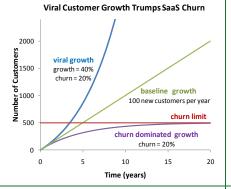
Customer Acquisition Growth Must Outpace Churn

As a SaaS company grows, total churn increases with the total number of customers. For company growth to continue, new customers must be added at a faster and faster pace, such that new customer acquisition grows faster than total churn.



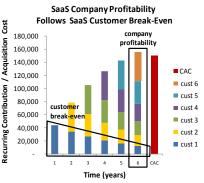
Viral Growth Trumps Churn

Because churn increases in direct proportion to the number of customers, the surest approach is to drive growth at a higher rate that also increases in proportion to the number of customers, i.e., virally.



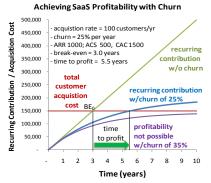
SaaS Company Profitability Follows Customer Break-Even

The accumulated recurring contribution of a SaaS company at any time mirrors the lifetime accumulation of the typical SaaS customer directly linking company time to profit with customer breakeven time.



Best Case Time-to-Profit is Simple Break-Even

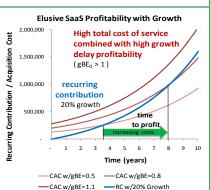
The higher your churn, the longer it takes to reach profitability. The higher your growth rate, the longer it takes to reach profitability. For a growing SaaS company subject to churn, the best case time to profit is the average breakeven time for a single customer.



<u>Growth Creates Pressure</u> <u>to Reduce</u>

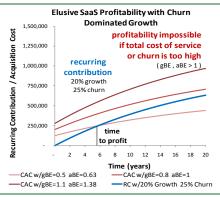
Total Cost of Service

Customer acquisition costs are paid with the recurring contribution of current customers. If a SaaS company grows rapidly acquisition costs increase rapidly. It must reduce acquisition costs or increase contribution in order to sustain profitable growth.



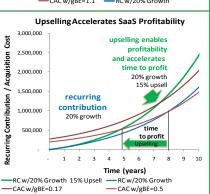
Churn Creates Pressure to Reduce Total Cost of Service

Customer acquisition costs are paid with the recurring contribution of current customers. If old customers cancel before they cover the cost of acquiring new ones, then it's necessary to reduce acquisition cost or increase contribution to be profitable.



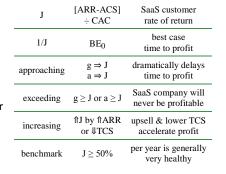
<u>Upgrades and Upselling</u> <u>Accelerate SaaS</u> Company Profitability

Upselling and upgrades leverage the initial investment of customer acquisition cost to accelerate SaaS time to profit by increasing contribution margin and offsetting the delays created by both growth and churn.



Joel's Magic Number for SaaS Companies

The average customer rate of return must exceed both the current customer churn rate and the new customer growth rate for a SaaS company to achieve profitability. Customer rate of return is powerful, because it measures the economic health of a SaaS business.



Customer Lifetime Value Drives Company Value

The link between SaaS CLTV and SaaS company valuation arises naturally from the SaaS subscription model where topline company revenue emerges as the sum of individual customer revenue streams.

SaaS Company NPV

CLTV x NEW_{LTV}

CLTV = average customer lifetime value

NEW_{LTV} is an analogous measure of the lifetime value number of customers equal to the discounted number of new customers acquired during the company's lifetime, using the standard NPV formula